KBLI241000 24V 100Ah



Longer Cycle Life: Offers up to 20 times longer cycle life and five times longer float/calendar life than lead acid battery, helping to minimize replacement cost and reduce total cost of ownership.

Lighter Weight: About 40% of the weight of a comparable lead acid battery. A 'drop in' replacement for lead acid batteries.

Higher Power: Delivers twice power of lead acid battery, even high discharge rate, while maintaining high energy capacity.

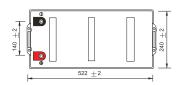
Wider Storage Temperature Range: -20 °C~60 °C.

Superior Safety: Prismatic Lithium Iron Phosphate chemistry eliminates the risk of explosion or combustion due to high impact, overcharging or short circuit situation.

Performance Characteristics

| Nominal Voltage | 25.6V |
|-----------------------------|---|
| Nominal Capacity | 100Ah |
| Energy | 2,56kWh |
| Cycle Life | >3500 cycles at 80%DoD |
| Efficency of charge | 100% @ 0.5C |
| Efficency of Discharge | 96~99% @ 1C |
| Charge Voltage | 29.2V |
| Charge Mode | @0.2C(A) to 29.2V, then @29.2V till charge current <0.05C(A) (CC/CV |
| Charge Current | 20 (0.2C) |
| Max. Charge Current | 100A |
| Max. Discharge Current | 100A |
| Discharge Cut-off Voltage | 22.4V |
| Operating Humidity | 0-95% RH (No condensing) |
| Operating Temperature range | Charge: 0 ~+50°C Discharge: -20 ~+55°C |
| Storage Temperature range | -20 ~+60°C /-4 ~+140°C |
| IP Class | IP65 |
| Plastic Case | ABS |
| Approx. Dimensions | 522mm*240mm*219mm (20.55in.*9.44in.*8.62in.) |
| Approx. Weight | 26kg (57lbs) |
| Terminal | M8 |
| Communication Interface | 1 |
| BMS Functions | Cell Voltage/Current Balance, Temperature, MOSFETS |
| Protection | Over voltage, Low voltage, Over current, |
| | Over Temperature, Low Temperature Short circuit |
| Certification | UN38.3, CE |
| Parallels Support | Max 2 pcs |
| Series Support | No Support |

Physical Dimension-mm









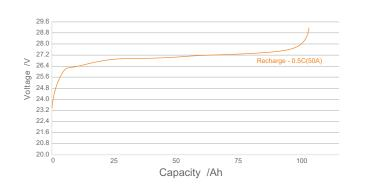
Applications

Wheelchairs and scooters Solar / wind energy storage Back-up power for small UPS Golf trolleys & buggies Electric bikes Tools

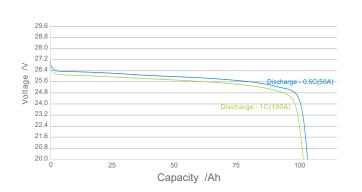
KBLI241000 24V 100h



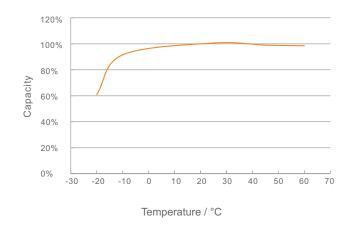
Charging Characteristics - (0.5C@25°C)



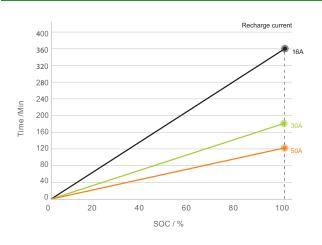
State of Discharge Curve - (0.5C, 1 C@25°C)



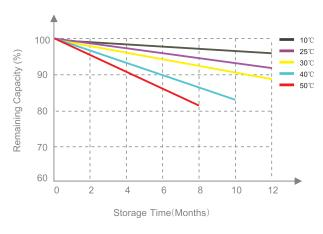
Capacity With Different Temperature



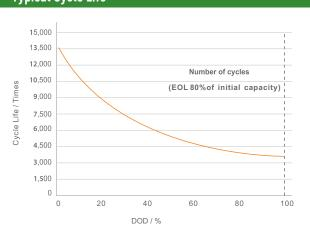
Typical Recharge Time



Different Temperature Self Discharge Curve



Typical Cycle Life



IMPORTANT NOTE: The specifications presented herein are subject to revision without notice.



